







Nestled in the shade of the River Red Gums, Mason Quarter is an exclusive new community that will elevate expectations about life in Wollert.

The community will offer the opportunity for people to craft their ideal lifestyle in beautiful, natural surrounds, with a diverse range of home styles available.

Created by highly regarded developer Cedar Woods, Mason Quarter will become a place where you can experience the vibrancy, excitement and unexpected nature of life, and embrace every moment of it.



**ARTIST IMPRESSION** 



The Meadow Release





The Meadow Release



ARTIST IMPRESSION – ARCO 2-17







## Senji 6-16 ⊨3 = 2 ≈ 2

### Lot 659 Racka Rd Wollert

Exterior Width: 14,600mm Exterior Length: 12,600mm

**Total Area: 145.72** m<sup>2</sup> | **15.69** sqs **Facade:** H2 | **Lot size:** 296 m<sup>2</sup>

## Senji 6-16 = 3 = 2 = 2

### Lot 658 Racka Rd Wollert

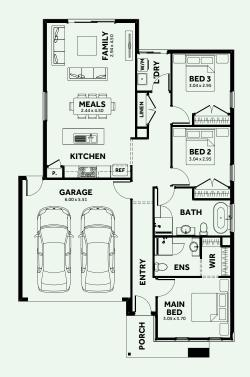
Exterior Width: 14,600mm Exterior Length: 12,600mm

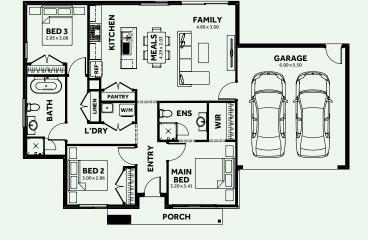
**Total Area: 146.87** m<sup>2</sup> | **15.82** sqs **Facade:** P4 | **Lot size:** 277 m<sup>2</sup>

The Meadow Release

### 11/1/1/1/1/1/18







## Arco 2-17 = 3 = 2 = 2

### Lot 657 Racka Rd Wollert

Exterior Width: 10,970mm Exterior Length: 17,200mm

**Total Area: 154.59** m<sup>2</sup> | **16.63** sqs **Facade:** H4 | **Lot size:** 289 m<sup>2</sup>

Senji 6-16 ⊨3 = 2 ≈ 2

## Lot 656 Racka Rd Wollert

Exterior Width: 16,580mm Exterior Length: 11,350mm

**Total Area: 151.11** m<sup>2</sup> | **16.27** sqs **Facade:** H3 | **Lot size:** 296 m<sup>2</sup>



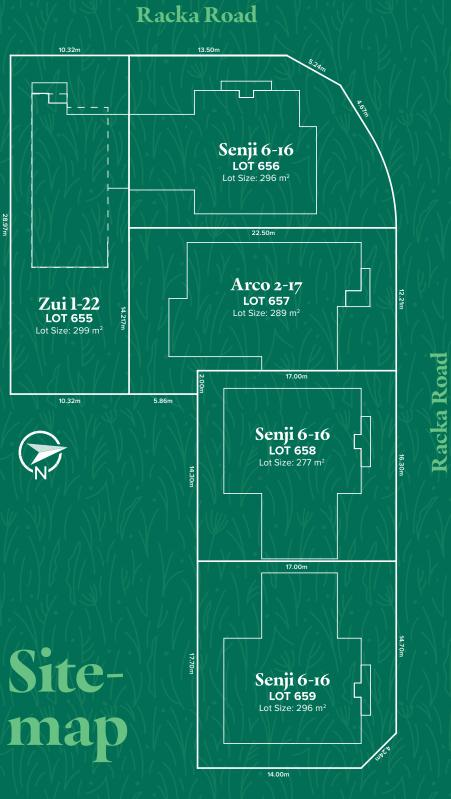


## Zui 1-22 = 4 = 2.5 = 2

## Lot 655 Racka Rd Wollert

Exterior Width: 8,220mm Exterior Length: 15,720mm

**Total Area: 201.96** m<sup>2</sup> | **21.74** sqs **Facade:** H1 | **Lot size:** 299 m<sup>2</sup>



## Latxa Road

# **House & Land Inclusions**

#### **Pre-Construction**

- Bushfire assessment report Including construction to BAL-LOW
- Concrete pump for slab pour
- Site Analysis Including soil test report, survey plan and property information
- Foundations 'M' class waffle slab up to 300mm of fall over building envelope
- Engineer's slab design and computations
- Building Permit Including permit fees, working and detailed specifications
   Connections Underground electrical, gas, sewer, storm water and water for allotment up to 550m2 with 5m set back
- 100mm sewer grade PVC storm water system

#### **Structural**

90mm Timber Studs (MGP10 or Equivalent)

#### **External Features**

- Up to 36m<sup>2</sup> of colour through concrete driveway and path to front door (inc. Porch as per plan)
- Colorbond Roof
- Colorbond fascia, gutter and downpipes
- Fully rendered home including rendered prefabricated AAC panels
- Rendered AAC panel infill above windows and doors
- Rendered expanded polystyrene foam infill above Garage opening
- Keyed locks to all openable windows
- Flyscreens with aluminium mesh to all openable windows
- Remote control openers to Garage door including 2 hand held transmitters and one wall mounted transmitter

#### **Materials**

- 2040mm x 820mm Duracote Flush Front Entry Door (Category 1)
- Timber Front Entry door frame
- Category 1 range entrance set
- Double cylinder snib deadlock to all glass sliding doors
- 2 x Garden taps (1 to front yard and 1 to rear yard)

#### **Seven Star Energy Rating**

- All homes are 7 Star Energy rating compliant in their standard form and best house orientation\*
- Double Glazed Windows and Doors (as per standard plan)
- 4kw Solar System (design specific)

#### Insulation

#### R3.5 batts to ceiling

R2.0 batts to external walls of dwelling

#### **Internal Features**

- Haymes Elite Matt Acrylic 3 coat washable paint system
- Semi-frameless shower screens with pivot doors
- Round Back to Wall Freestanding Bath
- 2440mm ceiling height
- 2040mm high flush panel Internal Doors including robes and linen (Excludes Laundry linen)
- Category 1 range Round Rosette passage leverset
- Studio Furniture Chrome Plated handles to robes, linen and pantry
- Cushioned door stops throughout
- 67mm x 18mm DAR skirtings and architraves throughout
- 75mm Cove Cornice to home 90mm Cove Cornice to Garage

#### Flooring

- Your choice of stylish Ceramic floor tiles (up to 400mm x 400mm) or Category 1, timber look laminate (refer to specific plan for locations)
- Category 1 ceramic floor tiles (up to 400mm x 400mm) to wet areas
- Category 1 carpet to remainder of home

#### Garage

- Colorbond sectional overhead Garage door
- 2040mm x 820mm Duracote Flush rear door

#### Storage

Robes – White melamine top shelf with hanging rail and hinged doors

\* Speak to your Sales Consultant for further information on how your home best suits your block and how changes may impact your energy rating

- Walk in Robe White melamine top shelf with hanging rail
- Pantry Four white melamine shelves
- Linen Four white melamine shelves

#### Paintwork

#### External

- Front Entry door: Gloss finish
- Woodwork: External acrylic

#### Internal

- Woodwork: Gloss enamel finish
- Ceilings: Flat acrylic
- Matt Acrylic 2 coat washable paint system

#### Kitchen

- 20mm Quantum Zero square edge benchtop with 16mm shadowline
- Laminate overhead cupboards
- Extensive Kitchen base cabinetry (Category 1 Range)
- Doors and Drawers Square edge laminate (Category 1 Range)
- Studio Furniture Chrome Plated handles (Category 1 Range)
- Kitchen 3/4 bowl sink with drainer
- Sink mixer tap chrome finish
- Ceramic wall tiles to Kitchen splashback (Category 1 Range)
- Kitchen rangehood externally flued

#### Appliances

- Artusi Dishwasher
- Artusi 900mm upright cooker and Artusi 900mm canopy rangehood

#### Bathroom & Ensuite

- 1100mm high polished edge mirrors to full width of vanity
- Ceramic wall and floor tiles up to 400mm x 400mm (Category 1 range)
- Laminate cabinetry including benchtops from Category 1 range
- Sink mixer tap chrome finish
- Semi recessed vanity basins
- Basin mixers chrome finish
- Acrylic bath in hob
- Bath spout outlet chrome finish
  'Framed' shower screens with pivot door and laminated glass
- Adjustable wall shower head chrome finish
- 100mm high skirting tile to all wet areas (Excluding Kitchen)
- Chrome tile trims to all wet areas
- Laundry
- 42 litre stainless steel trough and steel cabinet
- Sink mixer tap chrome finish
- Standard washing machine stops
- 100mm high skirting tile

#### **Livable Housing**

**Electrical** 

Electrical appointment

20 Downlights to home

2 Telephone points

R5.0 Batts to Ceiling

house orientation.

Heating

Hot Water Unit

**Termite Treatment** 

- 870mm wide Garage access door to garage with step-free access
- 1 x Hobless Step Free Shower as per standard plan
- Reinforcement for future installation of grab rails as per standard

1 x external light to rear of home and one to side/laundry wall

All homes are 7 Star Energy rating compliant in their standard form and best

3 Star Gas Ducted Heating unit–Ducted to all living areas and bedrooms

Part A: Termite Management System to all pipes passing through the concrete slab

The Meadow Release

870mm wide doors internally as required

Double power points throughout (design specific)

Fixed batten light points as per electrical plan

Hardwired smoke detector with battery backup

Exhaust fans above all showers externally flued

2 TV points including 5m coaxial cable to roof space

RCD safety switch and circuit breaker to meter box

White switch plates from Category 1 range

**Energy & Sustainability** 

R2.5 wall batts to external walls of dwelling

Gas boosted continuous flow hot water system



Eva Abenir 0433 574 468 eva.abenir@8homes.com.au





Images are for illustrative purposes and may include items that will incur additional costs. Images depict items not provided by Eight Homes including furniture, landscaping, porch decking, window furnishings and other decorative items. Please refer to house & land inclusions and house specific working drawings for all details. Plans. maps, images, drawings and measurements are for illustration only, are not to scale and may differ from final built forms. Each house & land package is sold individually and therefore the homes depicted are subject to change, your contract of sale will set out all binding terms. Geographical restrictions apply.